

Erratum

International Journal of Biological Sciences

2024; 20(4): 1410-1412. doi: 10.7150/ijbs.94220

Thioredoxin 1 supports colorectal cancer cell survival and promotes migration and invasion under glucose deprivation through interaction with G6PD: Erratum

Fengying Lu^{1,2,#}, Daoquan Fang^{1,#}, Shuhan Li^{1,#}, Zuyue Zhong¹, Xiujiao Jiang¹, Qinqin Qi¹, Yining Liu¹, Wenqi Zhang¹, Xiaohui Xu¹, Yangyang Liu¹, Weijian Zhu¹, Lei Jiang^{1, \boxtimes}

1. Central Laboratory, the First Affiliated Hospital of Wenzhou Medical University, Wenzhou 325000, China.

2. Changzhou maternal and Child Health Care Hospital, Changzhou Medical Center, Nanjing Medical University, Changzhou, 213000, China.

#These authors contributed equally to this paper.

🖂 Corresponding author: Dr. Lei Jiang, Professor, Central Laboratory, the First Affiliated Hospital of Wenzhou Medical University, Wenzhou, Zhejiang 325000, China. E-mail: lei.jiang@wmu.edu.cn; Tel: +86-577-55579127, Fax: +86-577-55578999.

© The author(s). This is an open access article distributed under the terms of the Creative Commons Attribution License (https://creativecommons.org/licenses/by/4.0/). See http://ivyspring.com/terms for full terms and conditions.

Published: 2024.02.01

Corrected article: Int J Biol Sci 2022; 18(14): 5539-5553. doi: 10.7150/ijbs.71809

In our paper, the authors identified some errors in Figures. Specifically, the incorrect representative images for the transwell invasion results (glucose- group of SW480 cells) in Fig.1D and the transwell migration results (glucose- group of SW480-shLuc cells) in Fig.5B were used when typesetting the pictures. In addition, the incorrect control (glucose+/NAC- group) was used for analyzing apoptosis of SW620 cells in Fig.2C, and the SW480 cells with glucose+/NAC- group and glucose+/NAC+ group should be swapped because they were placed in the wrong place. The corrected figures are as follows. Data processing and statistical analysis were also updated accordingly.

Some descriptions of methods also need to be corrected: On page 5541, paragraph 2, lines 4-8 is corrected to "Cell apoptosis was determined using an Annexin V-FITC/propidium iodide (PI) apoptosis kit or an Annexin V-APC/7-AAD apoptosis kit (Multisciences Biotech Co., Ltd., China) according to the manufacturer's instructions."

The authors apologize for these errors and state that the correction does not have any effect on the final conclusions of the paper.

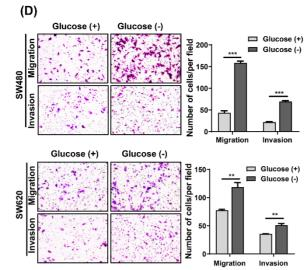


Figure 1. Corrected figure for original Figure 1D.

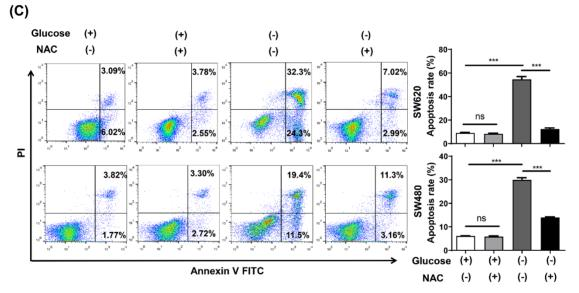


Figure 2. Corrected figure for original Figure 2C.

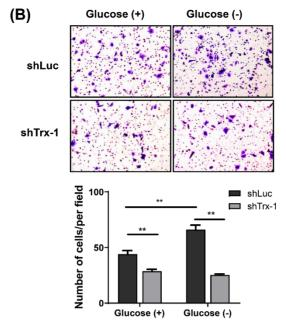


Figure 5. Corrected figure for original Figure 5B.